# Annual Quality Assurance Report (AQAR)

**JUNE 2016 – MAY 2017** 

Submitted by

**Internal Quality Assurance Cell** 



Dr. N.G.P. Arts and Science College (Autonomous)

(Affiliated to Bharathiar University, Coimbatore & Approved by the

**Govt. of Tamil Nadu)** 

Re-accredited by NAAC with "A" Grade

Dr. N.G.P. Nagar, Kalapatti Road, Coimbatore - 641048

Ph: (0422) 2369220, 2369262, 2369253

Email: drngparts@kmch.ac.in Web: www.drngpasc.ac.in

### The Annual Quality Assurance Report (AQAR) of the IQAC

Part – A	
1. Details of the Institution	
1.1 Name of the Institution	Dr. N.G.P. Arts and Science College (Autonomous)
1.2 Address Line 1	Dr. N.G.P. Nagar
Address Line 2	Kalapatti Road
City/Town	Coimbatore
State	Tamil Nadu
Pin Code	641048
Institution e-mail address	drngparts@kmch.ac.in
Contact Nos.	0422 2369220, 2369262, 2369253
Name of the Head of the Institution:	Dr. P.R. Muthuswamy
Tel. No. with STD Code:	0422 - 2369220
Mobile:	8220755533

Name of the IQAC Co-ordinator:

Dr. B. Satheesh Kumar

Mobile:

IQAC e-mail address:

1.3 NAAC Track ID (For ex. MHCOGN 18879)

1.4 **NAAC Executive Committee No. & Date:** (For Example EC/32/A&A/143 dated 3-5-2004. This EC no. is available in the right corner- bottom of your institution's Accreditation Certificate) 98943 - 26910

iqac@drngpasc.ac.in

EC(SC)/13/A&A/63.2

EC/54/A&A/05 dated January 8, 2011

1.5 Website address:

Web-link of the AQAR:

\_\_\_\_\_

http://www.drngpasc.ac.in/iqac.php

http://www.drngpasc.ac.in/iqac.php/AQ AR 2016-17.pdf

25/2/2011

1.6 Accreditation Details

Sl. No.	Cycle	Grade	Grade CGPA Year of Accre		Validity Period
1	1 <sup>st</sup> Cycle	В	2.76	2011	5 years
2	2 <sup>nd</sup> Cycle	А	3.17	2016	5 years

DD/MM/YYYY

1.7 Date of Establishment of IQAC:

### 1.8 AQAR for the year

1.9 Details of the previous year's AQAR submitted to NAAC after the latest Assessment and Accreditation by NAAC (*(for example AQAR 2010-11submitted to NAAC on 12-10-2011)* 

i. AQAR 2011-12submitted to NAAC on 13-07-2012

ii. AQAR 2012-13submitted to NAAC on 27-01-2014

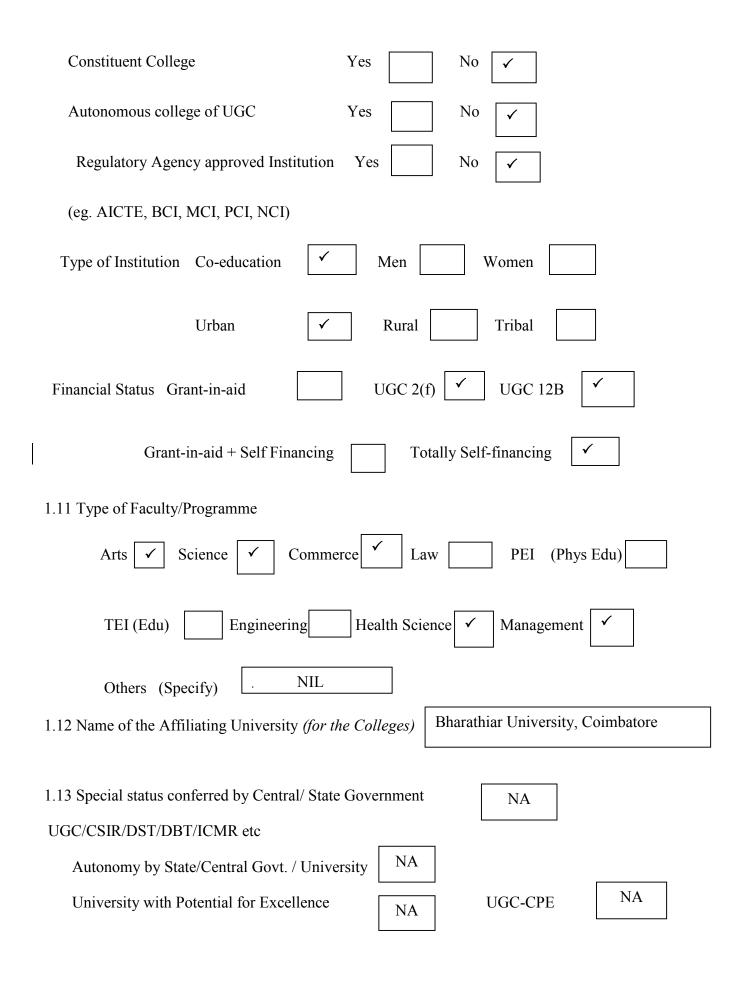
iii. AQAR 2013-14submitted to NAAC on 29-09-2014

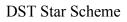
iv. AQAR 2014-15submitted to NAAC on 01-10-2015

v. AQAR 2015 –16submitted to NAAC on 19-09-2016

1.10 Institutional Status

University	State Central	Deemed	Private	1
Affiliated College	Yes	✓ No		



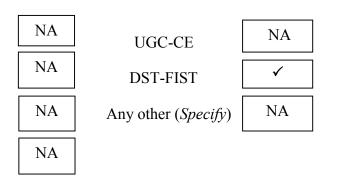


UGC-Special Assistance Programme

UGC-Innovative PG programmes

**UGC-COP** Programmes


- 2. IQAC Composition and Activities
- 2.1 No. of Teachers



7+1 (Principal) +1(IQAC Coordinator) =9

2.2 No. of Administrative/Technical staff	1
2.3 No. of students	Nil
2.4 No. of Management representatives	2
2.5 No. of Alumni	1
2. 6 No. of any other stakeholder and	
Community representatives	2
2.7 No. of Employers/ Industrialists	1
2.8 No. of other External Experts	3
2.9 Total No. of members	9
2.10 No. of IQAC meetings held	7
2.11 No. of meetings with various stakeholders:	No. 2 Faculty 14
Non-Teaching Staff Students 2	Alumni 1 Others 2 PTA
2.12 Has IQAC received any funding from UGC	during the year? Yes No 🗸
If yes, mention the amount	NA

- 2.13 Seminars and Conferences (only quality related)
  - (i) No. of Seminars/Conferences/ Workshops/Symposia organized by the IQAC



2.14 Significant Activities and contributions made by IQAC

- Preparation of AQAR
- Preparation of IQAC newsletter
- Preparation of Outcome Based Education (OBE)
- SWOC Analysis and evaluation of the departments
- Updation of Website
- Conduct of Value Added Courses
- Implementation of ICT Learning methods intensively
- Conduct of Academic Audit (Both External and Internal)

### 2.15 Plan of Action by IQAC/Outcome

The plan of action chalked out by the IQAC in the beginning of the year towards quality Enhancement and the outcome achieved by the end of the year \*

Plan of Action	Achievements
To establish CDC and review the	Established CDC
Curriculum design	
Orientation for teaching staff on	Staff members received hands-on-training on use of
interactive white board usage	interactive white board for efficient and effective
	teaching
Orientation for non-teaching staff	Non-teaching staff were given training. Course in
	Accounting and Tally. This enabled them to manage all
	the accounts efficiently
Initiation of new programmes	B.Sc., Physics, B.Sc., Mathematics, B.Com., Banking &
	Insurance, Ph.D. Computer Science
Strengthening placement and career	Soft skill training programmes were conducted.
Counseling.	More students were placed
To appoint an exclusive team of	Course on English communicative skills has been
Faculty to enhance English	conducted on poor communicative students
Communicative Skills of students in	
addition to the existing programmes	
To offer online and offline Bank	Bank exam classes to be taken more number of students
exam coaching classes to the	to be placed on various banking sectors.
students	

\* Attach the Academic Calendar of the year as Annexure.

2.16 Whether the AQAR was placed in statutory body

 $\checkmark$ 

No

Management	$\checkmark$	Syndicate	Any other body		
------------	--------------	-----------	----------------	--	--

Provide the details of the action taken

The Internal Quality Assurance Cell has been instrumental in carrying out the action plan chalked out at the beginning of the academic year. Majority of the plans have been executed successfully by the end of the academic year.

### Part - B

## Criterion – I <u>1. Curricular Aspects</u>

Level of the Programme	Number of existing Programme s	Number of programmes added during the year	Number of self-financing programmes	Number of value added / Career Oriented programmes	
Ph. D	4	1	5	-	
PG	14	14 -		-	
UG	23	2	25	-	
PG Diploma	5	-	5	-	
Advanced Diploma	-	-	-	-	
Diploma	2	-	2	-	
Certificate	3	1	4	-	
Others	-	-	-	-	
Total	51	4	55	-	

1.1 Details about Academic Programmes

Interdisciplinary	-	-	-	-
Innovative	-	-	-	-

- 1.2 (i) Flexibility of the Curriculum: <u>CBCS</u>
  - (ii) Pattern of programmes:

(On all aspects)

	Pattern	Num	ber of pro	ograi	nme		
	Semester	74					
	Trimester						
	Annual						
1.3 Feedback f	rom stakeholders* Alumr	ni 🗸	Parents	✓	Employers	-	Students

Mode of feedback: OnlineManual✓Co-operating schools (for PEI)

### \*Please provide an analysis of the feedback in the Annexure

1.4 Whether there is any revision/update of regulation or syllabi, if yes, mention their salient aspects.

Guidelines of Board of Studies followed

1.5 Any new Department/Centre introduced during the year. If yes, give details.

- B.Com (Business Process Service)
- B.Com (Business Analytics)

### Criterion – II

#### 2. Teaching, Learning and Evaluation

2.1 Total No. of permanent faculty

Total	Asst. Professors	Associate Professors	Professors	Others
264	223	22	19	-

56

2.2 No. of permanent faculty with Ph.D.

2.3 No. of Faculty Positions Recruited (R) and Vacant (V) during the year

	ssistant ofessors		sociate fessors	Pro	fessors	Otl	ners	To	tal
R	V	R	V	R	V	R	V	R	V
223	-	22	-	19	-	-	-	264	-

2.4 No. of Guest and Visiting faculty and Temporary faculty: NIL

2.5 Faculty participation in conferences and symposia:

No. of Faculty	International level	National level	State level
Attended	56	142	26
Presented	42	154	18
Resource	NIL	0	20
Persons	INIL	9	20

2.6 Innovative processes adopted by the institution in Teaching and Learning:

ICT – Information and Communication Technology

2.7 Total No. of actual teaching days:

180

During this academic year

2.8 Examination/ Evaluation Reforms initiated by the Institution (for example: Open Book Examination, Bar Coding, Double Valuation, Photocopy, Online Multiple Choice Questions)

Affiliated to Bharathiar University (Rules and regulations followed as per University norms)

2.9 No. of faculty members involved in curriculum Restructuring/ revision/ syllabus development as member of Board of Study/Faculty/Curriculum Development workshop

All the faculty members are involved in the curriculum restructuring and syllabi revision

2.10 Average percentage of attendance of students

75%

2.11 Course/Programme wise distribution of pass percentage:

Title of the	Total no. of students		vivision				
Programme	appeared	Distinction %	I %	П %	III %	Pass %	
UG	1279	21.15	58.10	19.45	1.33%	82%	
PG	179	52.18	46.62	1.20	-	98%	

2.12 How does IQAC Contribute/Monitor/Evaluate the Teaching & Learning processes:

- The Internal Quality Assurance Cell has been instrumental in carrying out the action plan chalked out at the beginning of the academic year.
- Conducting unannounced tests, announced test, Model exam, seminar and PPT presentation as per benchmark defined by the academic council
- Using of Modern Teaching Methods
- Identifying slow learners and guiding
- Monitoring is done through staff appraisal and students feedback
- 2.13 Initiatives undertaken towards faculty development:

Faculty / Staff Development Programmes	Number of faculty benefitted
Refresher courses	2
UGC – Faculty Improvement Programme	
HRD programmes	
Orientation programmes	14
Faculty exchange programme	4
Staff training conducted by the university	
Staff training conducted by other institutions	16
Summer / Winter schools, Workshops, etc.	43
Others	

### 2.14 Details of Administrative and Technical staff

Category	Number of Permanent Employees	Number of Vacant Positions	Number of permanent positions filled during the Year	Number of positions filled temporarily
Administrative Staff	33	Nil	Nil	Nil
Technical Staff	25	Nil	Nil	Nil

### Criterion – III

### 3. Research, Consultancy and Extension

3.1 Initiatives of the IQAC in Sensitizing/Promoting Research Climate in the institution

- To initiate further Research activities through the Centre for Research.
- To encourage faculty to produce for number of Major and Minor projects

### 3.2 Details regarding major projects

	Completed	Ongoing	Sanctioned	Submitted
Number				
Outlay in Rs. Lakhs				

### 3.3 Details regarding minor projects

	Completed	Ongoing	Sanctioned	Submitted
Number				
Outlay in Rs. Lakhs				

### 3.4 Details on research publications

	International	National	Others
Peer Review Journals			
Non-Peer Review Journals			
e-Journals			
Conference proceedings			

### 3.5 Details on Impact factor of publications:

Range	Average	h-index	-	Nos. in SCOPUS	-
'					

3.6 Research funds sanctioned and received from various funding agencies, industry and other organisations

Nature of	the Project	Duration Year	Name of the funding Agency	Total grant sanctioned	Received
Major project	S	3 yrs	ICMR	28,00,000	-
Minor Project	S	1 yr	DST, UGC	13,15,000	-
Interdisciplina	ary Projects	-	-	-	-
Industry spon	sored	-	-	-	-
Projects spons University/ Co		-	-	-	-
Students resea	1 5				
<i>(other than co</i>	1 , ,	-	TNSCST	70,000	70,000
the University	/				
Any other (Spe	ecify)	-	-	-	-
Total				41,85,000	70,000
UGC-SA - 3.9 For colleg 3.10 Revenue	ii) iversity Departm CAS - es Autonomy INSPIR generated throug	DST- Yes E 1 gh consultar	ing funds from FIST 1 DPE CPE - CE - ncy 32	DBT Star Sc DBT Star Sc Any Other (s 1200	
UGC-SA - 3.9 For colleg 3.10 Revenue 3.11 No. of co	iversity Departm CAS - es Autonomy INSPIR generated throug	ents receivi DST- Yes E 1 gh consultat	ing funds from FIST 1 DPE CPE - CE - ncy 32 Institution	DBT Star Sc Any Other (s	heme -
UGC-SA - 3.9 For colleg 3.10 Revenue 3.11 No. of co Level	iversity Departm CAS - es Autonomy INSPIR generated throug	ents receivi DST- Yes E 1 gh consultat ized by the National	ing funds from FIST 1 DPE CPE - CE - ncy 32 Institution State	DBT Star Sc Any Other (s	heme -
UGC-SA - 3.9 For colleg 3.10 Revenue 3.11 No. of co Level Number	iversity Departm CAS - es Autonomy INSPIR generated throug	ents receiving DST- Ves E 1 gh consultant ized by the National 6	ing funds from FIST 1 DPE CPE - CE - ncy 32 Institution State 1	DBT Star Sc Any Other (s	heme -
UGC-SA - 3.9 For colleg 3.10 Revenue 3.11 No. of co Level	iversity Departm CAS - es Autonomy INSPIR generated throug	ents receivi DST- Yes E 1 gh consultat ized by the National	ing funds from FIST 1 DPE CPE - CE - ncy 32 Institution State 1 BT, ICSSR	DBT Star Sc Any Other (s	heme -

3.12 No. of faculty served as exp	perts, chairperso	ons or reso	urce persons	6	
3.13 No. of collaborations	International	-	National -	Any other	3
3.14 No. of linkages created dur	ing this year	9			LI
3.15 Total budget for research for	or current year i	n lakhs:			

Revised Guidelines of IQAC and Submission of AQAR

From funding agency41,15,000Total41,15,000

3.16 No. of patents received this

Type of Patent	Year	Number
National	Applied	Nil
Inational	Granted	Nil
International	Applied	Nil
International	Granted	Nil
Commercialised	Applied	Nil
Commercianseu	Granted	Nil

3.17 No. of research awards/ recognitions received by faculty and research fellows of the institute in the year

	Total	International	National	State	University	Dist	College	1
	6		2	4				l
3.18 No	o. of facu	lty from the Insti	tution who a	re Ph.D	. Guides	32		
Ar	nd studer	nts registered und	er them		e	53		
3.19 No	o. of Ph.I	D. awarded by fac	culty from th	e Institu	tion:	3		
3.20 No	o. of Res	earch scholars red	ceiving the F	ellowsh	ips (Newly enr	rolled +	existing on	les)
	JRF	- SR	F - P	roject Fe	ellows 1	Any	other	-
3.21 No	o. of stud	lents Participated	in NSS ever	nts:				
	Universi	ty level 1	05	State	level 4			
	Nation	nal level	Inter	national	level -			
3.22 No	o of stude	ents participated i	in NCC even	its:				
	Unive	ersity level -		State	level -			
	Nati	ional level	Inte	rnationa	l level			
3.23 No	o of Awa	rds won in NSS:						
	Univ	versity level	2	State le	evel 1			
	Natio	onal level	1 Inte	ernation	al level _			

From Management of University/College -

3.24 No. of Awards won in NCC:			
University level		State level	-
National level	-	International level	-
3.25 No. of Extension activities of	rganized:		
University forum	-	College forum	35
NCC	-	NSS 22	Any other

3.26 Major Activities during the year in the sphere of extension activities and Institutional Social Responsibility

- Health awareness programmes and camps
- > Traffic Control through Road Safety Patrol (RSP)
- Blood Donation through Youth Red Cross (YRC)
- Awareness programmes through Rallies
- > Talking book library for the benefit of the visually challenged

### Criterion – IV

### 4. Infrastructure and Learning Resources

4.1 Details of increase in infrastructure facilities:

Facilities	Existing	Newly created	Source of Fund	Total
Campus area	7.41	-	-	-
Class rooms	116	16	-	132
Laboratories	22	1	-	23
Seminar Halls	5	-	-	-
No. of important equipments purchased (≥ 1-0 lakh) during the current year	-	_	_	-
Value of the equipment purchased during the year	-	1	Management	207650
(Rs. in Lakhs)	-	1	Management	133900
Others	-	-	-	-

### 4.2 Computerization of administration and library

- Fully Computerized (Administration) and
- Fully Computerized (Library)
- Orientation programme of usage of interactive with white board

### 4.3 Library services:

	Existing		Newly	added	Total	
	No.	Value	No.	Value	No.	Value
Text Books	2175	920624	5300	1840118	7475	2760742
Reference Books	70	325000	300	100000	370	425000
e-Books		6000+e	journals &	& 9700 +e b	ooks	
Journals	202	308565	210	406764	412	715329
Digital Database	3	-	-	-	3	-
CD & Video	1700	-	-	-	-	-
Others (specify)	15	24181	16	17873	31	42054

4.4 Technology up gradation (overall)

	Total Computers	Computer Labs	Internet	Browsing Centres	Computer Centres	Office	Dept.
Existing	1218	12	13 Mbps	1		2	23+2
Added	223	2	2 Mbps				2
Total	1441	14	15Mbps	1			25

4.5 Computer, Internet access, training to teachers and students and any other programme for technology up gradation (Networking, e-Governance etc.)

On line courses (Max value), Pre exam for UGC NET

4.6 Amount spent on maintenance in lakhs:

- i) ICT
- ii) Campus Infrastructure and facilities
- iii) Equipments
- iv) Others

98.77 47.98 34.49 -18124032

Total:

## Criterion – V

### 5. Student Support and Progression

5.1 Contribution of IQAC in enhancing awareness about Student Support Services

- IQAC providing guidelines for the enrichment of academic development through to conduct **7 FDP's** on all faculty members.
- Orientation is given to the first year students by the IQAC Co-ordinator on all the students support services
- Feedback is collected from students on various students support services at the end of the year due consideration
- Remedial coaching is given to slow learner

### 5.2 Efforts made by the institution for tracking the progression

• Collecting Feedback mechanism from Students, Parents, Alumni and to conduct exit interview for the outgoing students. After that their views implemented immediately for the next academic year by the regular follow up for Principal.

### 5.3 (a) Total Number of students

UG	PG	Ph. D.	Others(M. Phil)
4930	371	61	63

(b) No. of students outside the state

12	
----	--

(c) No. of international students

No	%		No	%
2302	47	Men	2628	54

Last Year(2015-2016)								T	his Year	r(2016-2	017)		
Gen	SC	ST	OBC	Other	Physically Challenged	Tot	Gen	SC	ST	OBC	Other	Physically Challenged	Tot
429	109	4	19	1410	2	1973	534	101	2	28	1766	2	2433

Women

Demand ratio: 1:1

Dropout: 2.33%

5.4 Details of student support mechanism for coaching for competitive examinations (If any)

- Exclusive coaching is given to UPSC aspirants through IAS Academy
- On-line model banking exams are conducted for students through Centre for E-learning
- Departments conduct special coaching classes for students at sixth hours
- Placement cell organized various activities regularly

No. of students b	oeneficiar	ies 823					
5.5 No. of studer	nts qualifi	ed in these exami	nations				
NET	-	SET/SLET	1	GATE	-	CAT -	
IAS/IPS etc	-	State PSC	-	UPSC	-	Others _	
5.6 Details of student counselling and career guidance:							
Individ	lual attent	tion provided for a	all student	s to enrich t	he academi	c and moral values.	

- Career guidance Programme conducted periodically for the development of the students.
- No. of students benefitted



5.7 Details of campus placement

	Off Campus		
Number of Organizations Visited	Number of Students Participated	Number of Students Placed	Number of Students Placed
25	716	16	189

5.8 Details of gender sensitization programmes

✓ Women's Forum conducted awareness programmes regularly.

 $\checkmark$  Collaboration with Rotary Club and NSS We conducted awareness programme about Drug abuses.

### 5.9 Students Activities

5.9.1 No. of students participated in Sports, Games and other events

44

State/ University level

National level

8

International level

Nil

No. of students participated in cultural events:

	State/ University level	10	National level	6	International level	Nil	
5.9.2	No. of medals /awards wo	n by s	tudents in Sports, C	Games	and other events:		

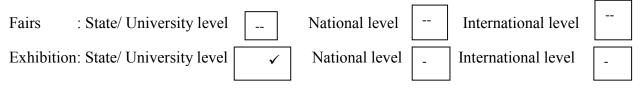
 Sports:
 State/ University level
 8
 National level
 2
 International level
 Nil

 Cultural:
 State/ University level
 30
 National level
 Nil
 International level
 Nil

### 5.10 Scholarships and Financial Support

Source of fund	Number of students	Amount
Financial support from institution	1619	9930486
Financial support from government	197	1347400
Financial support from other sources	1	6000
Number of students who received International/ National recognitions	-	-

### 5.11 Student organised / initiatives



5.12 No. of social initiatives undertaken by the students

18

5.13 Major grievances of students (if any) redressed:

- The Class Committee Meeting convened twice in every Semester enables to take steps relating to courses and grievances of the students.
- Suggestions on curriculum and teaching –learning-evaluation are obtained through interaction and constructively used in future. The committee takes initiative to implement the appropriate suggestion of the students to serve the students in the best possible way

### Criterion – VI

### 6. Governance, Leadership and Management

#### 6.1 State the Vision and Mission of the institution

#### Vision

To instil character in the minds of the students by providing Value Based Education to manifest the perfection already in them and to enable them to excel by providing Quality Higher Education and Research opportunities on par with International standards.

#### Mission

- To provide Quality Education, Training and Research facilities to the students of our nation and the world.
- To inculcate ethical, moral and social values in the minds of educators and students and also to motivate and nurture co-operation, tolerance and mutual respect in our nation of diversity

#### 6.2 Does the Institution has a management Information System

Yes (Computer automated)

6.3 Quality improvement strategies adopted by the institution for each of the following:

#### 6.3.1 Curriculum Development

- Value Added Courses are conducted for students
- Focusing on Skill Development of students
- Imparting Soft Skills for Employment

#### 6.3.2 Teaching and Learning

As per University norms

#### 6.3.3 Examination and Evaluation

- ➢ ICT enabled learning
- Group Discussions, Debates, Seminars, Quiz are conducted
- Library Assignments are given

#### 6.3.4 Research and Development

- Research activities are promoted through Centre for Research
- FDPs / Orientation programmes are conducted frequently
- Received Grants for Major/ Minor projects from various funding bodies
- Financial Assistance is provided to Faculty by the Management

### 6.3.5 Library, ICT and physical infrastructure / instrumentation

- ➢ Wi-Fi connection is provided
- Lab and Library are upgraded with new software and systems

#### 6.3.6 Human Resource Management

 Faculty Members are involved in various teaching and administrative activities

#### 6.3.7 Faculty and Staff recruitment

- > As per UGC guidelines
- > Management recruits faculty as per the need and demand

#### 6.3.8 Industry Interaction / Collaboration

- ➢ MoUs signed
- > Alumni placed in industry are invited to campus

#### 6.3.9 Admission of Students

As per University guidelines

### 6.4 Welfare schemes for

Teaching	Fee concessions for the wards of staff		
	Maternity leave		
	Staff tour once in a year		
	➢ 50% Concessions in		
	<ul> <li>Kovai Medical Centre Hospital(our sister concern)</li> </ul>		
Non	Free Transportation		
teaching	> EL		
_	➢ 50% Concessions in		
	<ul> <li>Kovai Medical Centre Hospital(our sister concern)</li> </ul>		
Students	<ul> <li>Accidental Insurance for the students</li> </ul>		
	Fee concessions for meritorious students		
	Fee concessions for Sports Students		

6.5 Total corpus fund generated	✓				
6.6 Whether annual financial audit ha	as been done	Yes	✓	No	

Audit Type	External		Inter	rnal
	Yes/No	Agency	Yes/No	Authority
Academic	Yes	Yes	Yes	
Administrative	No		Yes	

6.8 Does the University/ Autonomous College declare results within 30 days?

For UG Programmes	Yes	✓	No	
For PG Programmes	Yes	✓	No	

6.9 What efforts are made by the University/ Autonomous College for Examination Reforms?

- Choice Based Credit System is followed
- Continuous Internal Assessment pattern is followed

6.10 What efforts are made by the University to promote autonomy in the affiliated/constituent colleges?

• Facilitates to get autonomy

6.11 Activities and support from the Alumni Association

- Alumni Association Endowment 1,94,453
- Alumni Meet is conducted every year
- Career counseling and placement training for motivating students to pursue higher studies, research and placement

6.12 Activities and support from the Parent – Teacher Association

Parent Teachers Meet conducted two times every year

- 6.13 Development programmes for support staff
  - Orientation programme on basic communication skills
  - > Awareness programme on Health and Nutrition

6.14 Initiatives taken by the institution to make the campus eco-friendly

- Initiatives are taken for Green Campus
- Functioning of Eco Club
- Plantation of Saplings
- > Conducted awareness programme through NSS in collaboration with Friends of Police

### **Criterion – VII**

### 7. Innovations and Best Practices

7.1 Innovations introduced during this academic year which have created a positive impact on the Functioning of the institution. Give details.

- Entrepreneur Development Cell is established to guide and assist prospective entrepreneurs on various aspects such as preparing project reports, obtaining project approvals, loans and facilities from agencies of support system, information on technologies, etc.
- Centre for E-Learning offers online courses and services to the students & teachers.

7.2 Provide the Action Taken Report (ATR) based on the plan of action decided upon at the beginning of the year

- Conducted Community Engagement Programmes on Health awareness.
- Created awareness on E-Waste Management and solar energy.
- Aptitude Coaching for the final year students on a continuous basis

7.3 Give two Best Practices of the institution *(please see the format in the NAAC Self-study Manuals)* 

- Friday Assembly
- Feedback mechanism (22)
- Centre for research
- Centre for e learning
- ICTACT-EDC
- Social Audit

\* Provide the details in Annexure I

7.4 Contribution to environmental awareness / protection

• Green Campus initiatives through Eco club and NSS

7.5 Whether environmental audit was conducted?

Yes

No

7.6 Any other relevant information the institution. (For example SWOC Analysis)

#### **Strengths – Achievements**

- A Center for Research has been established in order to help the faculty to get financial assistance from funding agencies such as UGC, DRDO, ICMR, ICSSR, CSIR, DST, DBT and TNSCST
- Bridge courses and remedial teaching sessions are conducted for the students to improve academic performance.
- > Regular orientation programs for staff and students are conducted.
- The College encourages the faculty to attend seminars, workshops, conferences and faculty development programs and extends financial assistance for the same.
- The college provides state-of-the-art infrastructural facilities with adequate class rooms fully equipped labs, well stocked library with sufficient data bases of periodicals reference books, text books, journals, magazines, online resources, back volumes and e-learning facilities.
- Networks with Professional Bodies and Chapters are established for the active participation of students and faculty members for enhancement of their knowledge.

#### Weaknesses

- > Difficulties arise in getting more paid consultancy assignments from the Institution.
- > Lack of sufficient Patents and Copy Rights for the research work.

### **Opportunities**

- Consistent Management support.
- > Introduction of more courses with industry certification.
- Autonomy for product diversity.
- > To revamp infrastructure periodically to meet growing student strength and additional programmes.
- > Opportunities to have more intellectual and infrastructural facilities.
- > Better placement opportunity since Coimbatore is an industrial hub.

#### Challenges

- > To promote awareness intellectual property rights.
- $\succ$  To control the dropout rate.
- ➢ To obtain more funded projects.
- > To develop the communicative skill and assertiveness among students.
- > To instil virtual learning and to attract more international students.

## Annexure - I

### **Best Practice: Friday Assembly**

### **Objectives of the Practice**

To act as an institutional mechanism for providing various platforms including information on all aspects towards holistic growth of the Students.

### **Evidence of Success**

- > The Students are encouraged to come in uniform on all Fridays.
- Students are given opportunities to cultivate the habits such as Punctuality, Uniformity, Speaking Skills etc.,
- > State, National and International news are read during the Assembly
- > Every department is given opportunity to conduct assembly ever week

### **Best Practice: Feedback Mechanism**

### **Objectives of the Practice**

To obtain the feedback from all stakeholders to act as an institutional mechanism for providing opportunities at all aspects to the Students by improving their learning environment.

### **Evidence of Success**

- The Feedback obtained from various stakeholders such as Students, Parents and Alumni are carefully documented and analysed
- Based on the feedback, modifications and updations are made in the teaching and learning and also in the methodology of teaching Various FDPs are conducted to develop the teaching skills of the Faculty Members

### **Best Practice: Centre for Research**

- Center for Research (CFR) is aimed to increase the impact and prominence of scholarly research throughout the College. The primary activities of the CFR are to organise a series of faculty-led lectures and training workshops to enhance the research skill among the scholars.
- CFR organized a peer-to-peer proposal review for Minor Project applications of Faculty Members to UGC in the Month of June and submitted 55 well framed Research proposals to UGC seeking financial assistance.

- With the aim of orienting students on Quality Research and on Recent Trends in Data mining, the Center Organised a series of Faculty led Guest Lecture on the topics, Recent trends in research, Research article writing an overview, Research Trends in data mining and Research Methodology to Research Scholars and PG students of Computer Science on 20/06/2015.
- To impart greater awareness about the issue of Intellectual Property Right (IPR), which has gained a special importance for all the domains of socio-economic development and to understand the patentability criteria in detail, the Center organized a guest Lecture on IPR on 15/12/2015. Dr. Wilson Sahaya Kumar Aruni, Associate Professor, Loma Linda University, USA and recipient of patent right for two veterinary vaccine formulations was the Resource Person.
- Guest lecture on the "Importance of Publication in Impact Factor Journals" was organized on 16.12.2015.Dr.Mangalraj, UGC- BSR Faculty Fellow, Department of Nanotechnology, Bharathiar University, Coimbatore, was the Resource person.
- Dr. Krishnan Swaminathan, Chairman, KMCH Research Foundations, Coimbatore delivered a guest lecture on "Culture Building in research" on 16.12.2016.

### **Best Practice: EDC**

## <u>ICT Academy & Entrepreneurship Development Cell Report</u> <u>for the Academic Year 2016 – 17</u>

EDC jointly with Department of Food Science and Nutrition conducted National Conference on Food Processing and Technology - "Igniting India towards Entrepreneurship" on 17/08/2016. EDC jointly with Department of Clinical Lab Technology conducted State Level Seminar on "Building Business Leaders in Life Sciences" on 29/09/2016. "Vittiya Saksharta Abhiyan (VISAKA)" has been launched on 1<sup>st</sup> Dec 2016. Mr. B. Narasimhan has been deputed as VISAKA Coordinator for Dr. N.G.P. Arts and Science College. In connection to this, 110 student volunteers were identified and 2280 village residents were given awareness on Cashless Transactions on 07/01/2017. Three faculty members from our college attended Faculty Development Program on "Introduction to Internet of Things" at Dr NGP Institute of Technology, Coimbatore on 30<sup>th</sup> & 21<sup>st</sup> January 2017 organized by ICT Academy. Two faculty members from our college attended Faculty Development Program on "R Programming" at Tiruppur Kumaran College for Women, Tiruppur on 11th and 12th November 2016 organized by ICT Academy. Mr. B. Narasimhan - Coordinator of ICT Academy and Entrepreneurship Development Cell acted as a Resource Person for a Guest

Lecture on the topic "Entrepreneurship and Skill Development" at TERF'S Academy College of Arts and Science, Tiruppur on 28<sup>th</sup> September 2016. Mr. B. Narasimhan - Coordinator of ICT Academy and Entrepreneurship Development Cell gave a talk on "Cyber Security and Secure Electronic Transactions" at Ilaya Bharatham Programme broadcasted by Prasar Bharati – All India Radio on 08<sup>th</sup> November 2016.

#### SOCIAL AUDIT

A social audit is our means of knowing and understanding the stakeholders' views from outside the campus so as to instigate ever widening growth with indelible commitment and true dedication. It is a trait of ours following which we improve our efficiency and further our performance.

### **OBJECTIVES OF SOCIAL AUDIT**

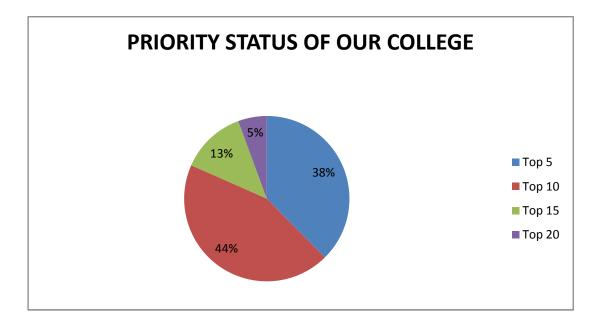
- 1. Sorting the needs of requirements
- 2. Agreeing with the areas to grow
- 3. Assessing our ways towards perfection.
- 4. Assuring Quality of service.
- 5. Conformity of the developmental activity with the stated goals.

#### PRIORITY STATUS OF OUR COLLEGE

The following table shows the priority status given to our institution

	Priority	Frequency	Percentage
S.No			
1.	Top 5	94	37.6%
2.	Top 10	110	44%
3.	Top 15	32	12.8%
4.	Top 20	14	5.6%
	Total	250	100%

The following Pie Chart shows the priority given to our institution



The Priority given to our institution is shown in the above pie-chart through which is revealed that 44% of parents prioritize our college among Top 10, 38% of parents give the priority among Top 5, 13% of parents consider our college to be among Top 15 and only 5% of parents give the priority status among Top 20. On the whole, 81% of parents have rated our college to be among Top 10.

### 8. Plans of institution for next year

- > To implement the suggestions provided by the NAAC Peer Committee
- > Prepare for the submitted on College for Potential Excellence (CPE)

Name B. SATHEESH KUMAR	Name Dr. P.R. MUTHUSWAMY PRINCIPAL Dr. NOP Arts and Science College Dr. NOP Arts and Science College Dr. NOP - Kalapatif Road Dr. NOP - Kalapatif Road Dr. NOP - Kalapatif Road
Signature of the Coordinator, IQAC	Signature of the Chairperson, IQAC
D.R.B. SATHEESH KUMAR Co-Ordinator - IQAC Dr. N.G.P. Arts and Science College Kalapatti Road, Coimbatore - 641 048	Coimbatore 641 048

Revised Guidelines of IQAC and Submission of AQAR

# Abbreviations:

CAS	-	Career Advanced Scheme
CAT	-	Common Admission Test
CBCS	-	Choice Based Credit System
CE	-	Centre for Excellence
СОР	-	Career Oriented Programme
CPE	-	College with Potential for Excellence
DPE	-	Department with Potential for Excellence
GATE	-	Graduate Aptitude Test
NET	-	National Eligibility Test
PEI	-	Physical Education Institution
SAP	-	Special Assistance Programme
SF	-	Self Financing
SLET	-	State Level Eligibility Test
TEI	-	Teacher Education Institution
UPE	-	University with Potential Excellence
UPSC	-	Union Public Service Commission