

(An Autonomous Institution, Affiliated to Bharathiar University, Coimbatore)

Approved by Government of Tamil Nadu & Accredited by NAAC with 'A' Grade (2nd Cycle)

Dr. N.G.P.-Kalapatti Road, Coimbatore-641 048, Tamil Nadu, India.

4.4.01

OP

Website: www.drngpasc.ac.in | Email: info@drngpasc.ac.in. | Phone: +91-422-2369100

Maintenance Policy

The quality policy is framed to provide the optimum usage of infrastructure bystudents and faculty without any form of disturbances and shortage. The physical facilities such as library, laboratories along with general maintenance divisions have their own policies to achieve the above aim.

4.4.01 Library Policies

The library of the institution follows the policies given below:

- Library users shall swipe their Library card in the card reader while entering and leaving the library.
- Personal belongings should be left on the rack provided at the entrance of the library.
- The Students should return the books within 15 days from the date of issue. One-time renewal is allowed for 15 days if the concerned book is not reserved by others.
- Library books are the nation's assets and they belong to all. All users are requested to
 protect library books against wanton and willful damages, mutilation, theft and other
 malpractice.
- Loss of books issued, if any should be reported to the Librarian immediately.
- Members must replace the book if lost with latest edition along with overdue Charges. If
 the borrower's is unable to replace the lost book, triple the cost of the book will be
 collected.
- Downloading, installing and running of software are not allowed within the facility
- One-student-per-PC policy shall be observed strictly in order to maintain order in the use of the e- Library facility.
- Stealing or attempting to steal a library document or any of the library property is an offence. Appropriate disciplinary action will be taken against the offender.
- The library will not take any responsibility for loss or damage of personal property left in the reading and baggage areas.

2 COLLEG

Dr. N.G.P. ARTS AND SCIENCE COLLEGE

(An Autonomous Institution, Affiliated to Bharathiar University, Coimbatore)

Approved by Government of Tamil Nadu & Accredited by NAAC with 'A' Grade (2nd Cycle)

4.4.01

OP

Website: www.drngpasc.ac.in | Email: info@drngpasc.ac.in. | Phone: +91-422-2369100

Dr. N.G.P.-Kalapatti Road, Coimbatore-641 048, Tamil Nadu, India.

- Mobile phones and other electronic devices which may cause disturbances are prohibited.
- The library reserves the right to ask any person to stop using computer equipment if the library staff has reasonable grounds to believe that that person is misusing it.
- Computers are provided for the purpose of research and other educational endeavors.
 Misuse of these facilities will be considered penalizing and hence, ID card will be ceased and severe action will be taken.
- Students and faculty members shall be requiring clearing their dues from the library at the time of leaving the college. No dues certificate will be issued by the library only after returning of issued library documents /paying dues if any by students/faculty members.
- The library provides regular membership to all the students, faculty members and employees of the Institute. After the enrolment with the Institute the student automatically becomes the member of the library.
- Dr. N.G.P. ASC is registered as authorized publisher, which helps to bring out all publications with ISBN.
- Dr. N.G.P. ASC Alumni students contributed books during their visit to the campus on special occasions to the book bank in order to facilitate the student usage.

4.4.02. General Maintenance:

Dr.N.G.P Arts and Science College offers a variety of programmes in various disciplines and over 7000 students are studying for their degrees with the guidance of more than 300 teaching and non-teaching staffs. Hence a massive infrastructure is available to cater the needs of faculty and students. Hence maintaining the campus, laboratories, equipment and other physical support facilities is a huge task and is carried out in more systematic way..

1) Civil, Mechanical and Electricity Maintenance Department

The civil maintenance is carried out by the civil engineer and tis team of supporting staffs all of them are regular staffs of our college. The administrative officer will collect the complaint from concerned department through online and take necessary action.



(An Autonomous Institution, Affiliated to Bharathiar University, Coimbatore)

Approved by Government of Tamil Nadu & Accredited by NAAC with 'A' Grade (2nd Cycle)

Dr. N.G.P.-Kalapatti Road, Coimbatore-641 048, Tamil Nadu, India.

4.4.01

QP

Website: www.drngpasc.ac.in | Email: info@drngpasc.ac.in. | Phone: +91-422-2369100

The following are the regular works carried out by the maintenance staffs

- (i) Carpentry works including replacement of doors, windows and fixing the problems in it. In addition to this, maintaining furniture, damaged windows, doors, doorstops and so on.
- (ii) Civil works such as structural building repairs such as damages in walls, ceilings and floors. They are also responsible for classroom requirements such as whiteboard mounting. Also they are responsible for checking the fire equipment and inspect them on regular basis for testing its operation.
- (iii) The entire electrical infrastructure is maintained by Electrical department. Their work involves regular checkups on breakers, installing or repairing power outlets, checking fan and lighting facilities in and out of buildings.
 - The Air conditioning facilities are regularly serviced by the Manufacturer authorized service provider.
 - The lift facilities are under AMC with their manufacturer and are regularly checked by electrical maintenance staff
 - The generators are under AMC of their manufacurer's authorized service provider.
 - Solar panels are regularly monitored by the electrical staffs with the help of supporting staffs.
- (iv) The maintenance of tanks, pipes, drains are carried out by plumbers. Their works include repairing the pipes, tanks, drains, valves etc. In addition to this, they are responsible to clearing the clogged drains and leaky faucets. The sewage treatment plant and rain harvesting system are installed and are maintained as per the regulations. Purified water plants are regularly cleaned and are under AMC for routine service.



(An Autonomous Institution, Affiliated to Bharathiar University, Coimbatore)

Approved by Government of Tamil Nadu & Accredited by NAAC with 'A' Grade (2nd Cycle)

Dr. N.G.P.-Kalapatti Road, Coimbatore-641 048, Tamil Nadu, India.

4.4.01

OP

Website: www.drngpasc.ac.in | Email: info@drngpasc.ac.in. | Phone: +91-422-2369100

- (v) The transport department maintains the buses and cars with the transport manager as the in-charge. The buses are maintained as per the SOP of government and frequent checkups are being done. Regular services are conducted by the manufacturer through AMC.
- (vi) A gardener is responsible for maintaining the garden and the green house. Also care is given to maintain the green lawn and trees. Maintenance of grounds are also done on regular basis.
- (vii) The sports complex is maintained by maintenance assistants and is monitored by physical director with his supporting staffs. The maintenance of the playground, fitness centre and equipment are all come under physical director.
- (viii) In addition to above, housekeeping staffs are deployed to maintain regular cleaning of classrooms, labs and campus.

4.4.02.1 Laboratories Maintenance Policies

General Laboratory Safety Procedures

Do's

- Know the potential hazards of the materials used in the laboratory. Review the Safety
 Data Sheet (SDS) and container label prior to using a chemical.
- Know the location of safety equipment such as telephones, emergency call numbers, emergency showers, eyewashes, fire extinguishers, fire alarms, first aid kits, and spill kits which can be found on all campuses.
- Practice good housekeeping to minimize unsafe work conditions such as obstructed exits and safety equipment, cluttered benches and hoods, and accumulated chemical waste.
- Wear the appropriate personal protective apparel for the chemicals you are working with.

 This includes eye protection, lab coat, gloves, and appropriate foot protection (no sandals



(An Autonomous Institution, Affiliated to Bharathiar University, Coimbatore)

Approved by Government of Tamil Nadu & Accredited by NAAC with 'A' Grade (2nd Cycle)

Dr. N.G.P.-Kalapatti Road, Coimbatore-641 048, Tamil Nadu, India.

4.4.01

QP

Website: www.drngpasc.ac.in | Email: info@drngpasc.ac.in. | Phone: +91-422-2369100

or open toed shoes). Gloves must be made of a material known to be resistant to permeation by the chemical in use. Shoes must cover the entire foot.

- Wash skin promptly if contacted by any chemical, regardless of corrosivity or toxicity.
- Label all new chemical containers with the "date received" and "date opened."
- Label and store chemicals properly.
- Use fume hoods when processes or experiments may result in the release of toxic or flammable vapors, fumes, or dusts.
- Restrain and confine long hair and loose clothing. Pony tails and scarves used to control
 hair must not present a loose tail that could catch fire or get caught in moving parts of
 machinery.

Don'ts

- Eat, drink or chew gum in rooms or laboratories where chemicals are used or stored.
- Store food in laboratory refrigerators, ice chests, cold rooms, or ovens.
- Drink water from laboratory water sources.
- Use laboratory glassware to prepare or consume food.
- Smell chemicals, taste chemicals, or pipette by mouth.
- Work alone in the laboratory without prior approval from the lab incharges.
- Leave potentially hazardous experiments or operations unattended without prior approval from the lab in charges

(a) Procedures for Proper Labeling, Storage, and Management of Chemicals

Proper chemical labeling and storage is essential for a safe laboratory work environment. Inappropriate storage of incompatible or unknown chemicals can lead to spontaneous fire and explosions with the associated release of toxic gases. To minimize these hazards, chemicals in the laboratory must be segregated properly.

Labeling



(An Autonomous Institution, Affiliated to Bharathiar University, Coimbatore)

Approved by Government of Tamil Nadu & Accredited by NAAC with 'A' Grade (2nd Cycle)

Dr. N.G.P.-Kalapatti Road, Coimbatore-641 048, Tamil Nadu, India.

4.4.01

OP

Website: www.drngpasc.ac.in | Email: info@drngpasc.ac.in. | Phone: +91-422-2369100

- Manufacturer chemical labels must never be removed or defaced until the chemical is completely used.
- All secondary chemical and waste containers must be clearly labeled with the full chemical name(s) (no abbreviations or formulas).
- Small containers that are difficult to label such as 1-10 ml vials and test tubes can be numbered, lettered, or coded as long as an associated log is available that identifies the chemical constituents. Groups of small containers can be labeled as a group and stored together.
- Unattended beakers, flasks, and other laboratory equipment containing chemicals used during an experiment must be labeled with the full chemical name(s).
- All chemicals should be labeled with the "date received" and "date opened."
- All laboratory chemical waste containers must be labeled with the name of the chemicals contained.
- All full waste containers must be disposed of promptly. Waste containers must NOT be filled to more than 90% of their capacity).
- Chemical storage areas such as cabinets, shelves and refrigerators may be labeled to help the laboratory personnel identify the hazardous nature of the chemicals stored within the area (e.g., flammables, corrosives, oxidizers, water reactives, toxics, carcinogens, and reproductive toxins).

Storage

- A defined storage place should be provided for each chemical and the chemical should be returned to that location after each use.
- Chemical containers must be in good condition before they are stored.
- Containers must be managed to prevent leaks.
- Chemicals (including waste) must be separated and stored according to their hazard group and specific chemical incompatibilities.

AND SCIENTS OF THE PROPERTY OF

Dr. N.G.P. ARTS AND SCIENCE COLLEGE

(An Autonomous Institution, Affiliated to Bharathiar University, Coimbatore)

Approved by Government of Tamil Nadu & Accredited by NAAC with 'A' Grade (2nd Cycle)

Dr. N.G.P.-Kalapatti Road, Coimbatore-641 048, Tamil Nadu, India.

4.4.01

OP

Website: www.drngpasc.ac.in | Email: info@drngpasc.ac.in. | Phone: +91-422-2369100

- Chemicals within the same hazard group can be incompatible, therefore, it is important to review the chemical label and Safety Data Sheet (SDS) to determine the specific storage requirements and possible incompatibilities.
- Special attention should be given to the storage of chemicals that can be classified into two or more hazard groups.
- Chemicals should be separated by distance.
- Physical barriers such as storage cabinets and secondary containers should be used to prohibit contact of incompatible chemicals in the event that they are accidentally released or spilled.
- Secondary containers are highly recommended for the storage of liquid chemicals.
- Secondary containers must be made of a material that is compatible with the chemical(s) it will hold and must be large enough to contain the contents of the largest container.
- Liquids should not be stored above dry chemicals unless they are stored in secondary containers. Storage of chemicals within hoods and on bench tops should be avoided.
- Stored chemicals should not be exposed to heat or direct sunlight.
- Storage shelves and cabinets should be secure to prevent tipping.
- Shelving should contain a front-edge lip or doors to prevent containers from falling. Flammable and corrosive storage cabinets should be used when possible.
- Liquid chemicals should be stored below eye level to avoid accidental spills.
- Chemicals must not be stored in areas where they can be accidentally broken and spilled such as on the floor or on the edge of a bench top.
- Chemicals must not be stored in areas where they obstruct aisles, exits, and emergency equipment.

Management of Chemicals

- Do not hoard chemicals
- Do not over-purchase quantities
- Use just-in-time purchasing whenever possible
- Dispose of unused portion



(An Autonomous Institution, Affiliated to Bharathiar University, Coimbatore)

Approved by Government of Tamil Nadu & Accredited by NAAC with 'A' Grade (2nd Cycle)

Dr. N.G.P.-Kalapatti Road, Coimbatore-641 048, Tamil Nadu, India.

4.4.01

QP

Website: www.drngpasc.ac.in | Email: info@drngpasc.ac.in. | Phone: +91-422-2369100

(c) Glassware and Sharps – Procedures for Safe Handling and Disposal Handling

- Glassware and sharps should be handled and stored carefully to avoid damage.
- Chipped, broken, or star-cracked glassware should be discarded or repaired. Damaged glassware should never be used unless it has been repaired.
- Use appropriate hand protection when inserting glass tubing into a rubber stopper or when placing rubber tubing on glass hose connections. Use of plastic or metal connectors should be considered.
- Use appropriate hand protection when picking up broken glass or other sharp objects.

 Small pieces should be swept up using a brush and dustpan.

Disposal

Sharps waste is categorized by the type of contamination present. Specific disposal methods are dictated by category, but all categories require packaging in puncture resistant cardboard or plastic containers in order to minimize the risk of injuries

(d) Chemical Fume Hoods – Procedures for Proper and Safe Use

Chemical fume hoods are one of the most important items of safety equipment present within the laboratory. Chemical fume hoods serve to control the accumulation of toxic, flammable, and offensive vapors by preventing their escape into the laboratory atmosphere. In addition, fume hoods provide physical isolation and containment of chemicals and their reactions and thus serve as a protective barrier (with the sash closed) between laboratory personnel and the chemical or chemical process within the hood.

• Vertical fume hood sashes can be used in three positions: 1) closed, 2) the operating height (or half open), and 3) the set-up position (or fully open). Hoods must be closed when unattended.



(An Autonomous Institution, Affiliated to Bharathiar University, Coimbatore)

Approved by Government of Tamil Nadu & Accredited by NAAC with 'A' Grade (2nd Cycle)

Dr. N.G.P.-Kalapatti Road, Coimbatore-641 048, Tamil Nadu, India.

Website: www.drngpasc.ac.in | Email: info@drngpasc.ac.in. | Phone: +91-422-2369100

QP

4.4.01

- The set-up position (fully open) is only used to place equipment in the hood when no chemicals are present. Do not fully open the sash when chemicals are present.
- Chemicals and equipment (apparatus, instruments, etc.) should be placed at least 6 inches (15 cm) from the front edge of the hood.
- Chemical fume hoods must be kept clean and free from unnecessary items and debris at all times. Solid material (paper, tissue, aluminum foil, etc.) must be kept from obstructing the rear baffles and from entering the exhaust ducts of the hood.
- Minimize the amount of bottles, beakers and equipment used and stored inside the hood because these items interfere with the airflow across the work surface of the hood.
- Laboratory personnel must not extend their head inside the hood when operations are in progress.
- Hoods must be monitored by the user to ensure that air is moving into the hood. A small
 piece of thread, yarn, or small piece of Kimwipe can be taped to the hood sash as a visual
 indicator that the hood is pulling air.

(e) Corrosive Chemicals – Procedures for Safe Handling and Storage

Corrosives (liquids, solids, and gases) are chemicals that cause visible destruction or irreversible alterations to living tissue by chemical action at the site of contact. Corrosive effects can occur not only to the skin and eyes, but also to the respiratory tract through inhalation and to the gastrointestinal tract through ingestion. Corrosive liquids have a high potential to cause external injury to the body, while corrosive gases are readily absorbed into the body through skin contact and inhalation. Corrosive solids and their dusts can damage tissue by dissolving rapidly in moisture on the skin or within the respiratory tract when inhaled. In order to minimize these potential hazards, precautionary procedures must be observed when handling corrosives.

Handling

• Appropriate personal protective equipment (e.g., gloves, fire-resistant or all cotton lab coat, and safety goggles) must be worn when working with corrosive chemicals. A face

SOURS TO SOURCE SOURCE

Dr. N.G.P. ARTS AND SCIENCE COLLEGE

(An Autonomous Institution, Affiliated to Bharathiar University, Coimbatore)

Approved by Government of Tamil Nadu & Accredited by NAAC with 'A' Grade (2nd Cycle)

Dr. N.G.P.-Kalapatti Road, Coimbatore-641 048, Tamil Nadu, India.

4.4.01

OP

Website: www.drngpasc.ac.in | Email: info@drngpasc.ac.in. | Phone: +91-422-2369100

shield, rubber apron, and rubber booties may also be appropriate depending on the work performed.

- Appropriate protective gloves that are resistant to permeation or penetration from corrosive chemicals must be selected and tested for the absence of pin holes prior to use.
- Eyewashes and safety showers must be readily available in areas where corrosive chemicals are used and stored. In the event of skin or eye contact with a corrosive chemical, the affected area should be immediately flushed with water for 15 minutes.
 Contaminated clothing should be removed and medical attention sought.
- Corrosive chemicals should be handled in a fume hood to ensure that any possible hazardous or noxious fumes generated are adequately vented.
- When mixing concentrated acids with water, add the acid slowly to the water. Allow the acid to run down the side of a container and mix slowly to avoid violent reactions and splattering. Never add water to acid.
- Appropriate spill clean-up material should be available in areas where corrosive chemicals are used and stored.
- Protective carriers shall be used when transporting corrosive chemicals.

Storage

- Containers and equipment used for storage and processing of corrosive material must be corrosion resistant.
- Corrosive chemicals must be stored below eye level, preferably near the floor to minimize the danger of their falling from cabinets or shelves.
- Acids and caustics (i.e. bases) must be stored separately from each other. Secondary
 containers or trays must be used to separate acids and bases or other incompatible
 corrosives within a corrosive cabinet.
- Oxidizing acids must be separated from organic acids and flammable/combustible materials (oxidizing acids are particularly reactive with organics and flammable/combustible materials).

SULPACION SCHOOL SCHOOL

Dr. N.G.P. ARTS AND SCIENCE COLLEGE

(An Autonomous Institution, Affiliated to Bharathiar University, Coimbatore)

Approved by Government of Tamil Nadu & Accredited by NAAC with 'A' Grade (2nd Cycle)

Dr. N.G.P.-Kalapatti Road, Coimbatore-641 048, Tamil Nadu, India.

Website: www.drngpasc.ac.in | Email: info@drngpasc.ac.in. | Phone: +91-422-2369100

QP

4.4.01

- Acids must be segregated from active metals (e.g., sodium, potassium, and magnesium) and from chemicals that can generate toxic gases (e.g., sodium cyanide and iron sulfide).
- Corrosive gas cylinders must be returned for disposal every two years.

(f) Electrical Safety Procedures in Laboratories

Serious injury or death by electrocution is possible when appropriate attention is not given to the engineering and maintenance of electrical equipment and personal work practices around such equipment. In addition, equipment malfunctions can lead to electrical fires. By taking reasonable precautions, electrical hazards in the laboratory can be dramatically minimized.

- Laboratory personnel should know the location of electrical shut-off switches and/or
 circuit breakers in or near the laboratory so that power can be quickly terminated in the
 event of a fire or accident.
- Electrical panels and switches must never be obstructed and should be clearly labeled to indicate what equipment or power source they control.
- All electrical equipment should be periodically inspected to ensure that cords and plugs
 are in good condition. Frayed wires and wires with eroded or cracked insulation must be
 repaired immediately, especially on electrical equipment located in wet areas such as cold
 rooms or near cooling baths. Insulation on wires can easily be eroded by corrosive
 chemicals and organic solvents.
- All electrical outlets should have a grounding connection requiring a three-pronged plug.
- Electrical appliances must only be repaired by authorized electricians or the manufacturer. An Unauthorized modification of electrical appliances is prohibited.

(g) Equipment management

Equipmentmanagement is one of the essential elements of a quality management system. Proper management of the equipment in the laboratory is necessary to ensure accurate, reliable, and timely testing. The benefits of good equipment management program are many as mentioned:

• helps to maintain a high level of laboratory performance



(An Autonomous Institution, Affiliated to Bharathiar University, Coimbatore)

Approved by Government of Tamil Nadu & Accredited by NAAC with 'A' Grade (2nd Cycle)

Dr. N.G.P.-Kalapatti Road, Coimbatore-641 048, Tamil Nadu, India.

4.4.01

OP

Website: www.drngpasc.ac.in | Email: info@drngpasc.ac.in. | Phone: +91-422-2369100

- reduces variation in test results, and improves the technologist's confidence in the accuracy of testing results
- lowers repair costs, as fewer repairs will be needed for a well-maintained instrument
- lengthens instrument life
- reduces interruption of services due to breakdowns and failures
- increases safety for workers
- produces greater customer satisfaction

The following policies for the maintenance of equipment are followed:

- Periodic checking of the equipment function is done as per instructions of the manufacturer.
- Maintenance of records of the instrument utility in log books or registers.
- Spills in instruments are noted in a daily basis
- Instrument break downs if any, are documented and reported to the technical supervisors.

 Based on the query, the problem is resolved in a week or a couple of weeks.
- Accessories, if worn out, are replaced in a month or two based on the need
- If the instrument is found condemned, it is recorded and reported. It is noted obsolete in instrument stock registers. Replacement of the instrument is done in the forth coming academic year based on the utility of the instrument.

(h) Biosafety measures

- Biosafety while handling microorganisms are ensured by working in Biosafety cabinets.
- Decontamination and disposal of microbes and carcinogenic chemicals are ensured by monitoring on daily basis
- Proper containment of hazardous waste is followed and disposal is done
- Functioning of autoclaves for decontamination is monitored using indicators
- Carcinogenic chemicals are handled with proper Personal Protective Equipments
- Wearing mask while handling microorganisms is ensured



(An Autonomous Institution, Affiliated to Bharathiar University, Coimbatore)

Approved by Government of Tamil Nadu & Accredited by NAAC with 'A' Grade (2nd Cycle)

Dr. N.G.P.-Kalapatti Road, Coimbatore-641 048, Tamil Nadu, India.

4.4.01

QP

Website: www.drngpasc.ac.in | Email: info@drngpasc.ac.in. | Phone: +91-422-2369100

- Fires due to alcohol or burns are immediately reported to the technical supervisors and based on the injury first aid is given or sought for the proper medical supervision.
- Ethical rules are obeyed on using recombinant organisms and animal cell lines.

. The wastages are treated as per the directions of the Government and are monitored by the Waste Management Committee and Bio-safety issues are monitored by Institutional Bio-Safety committee.



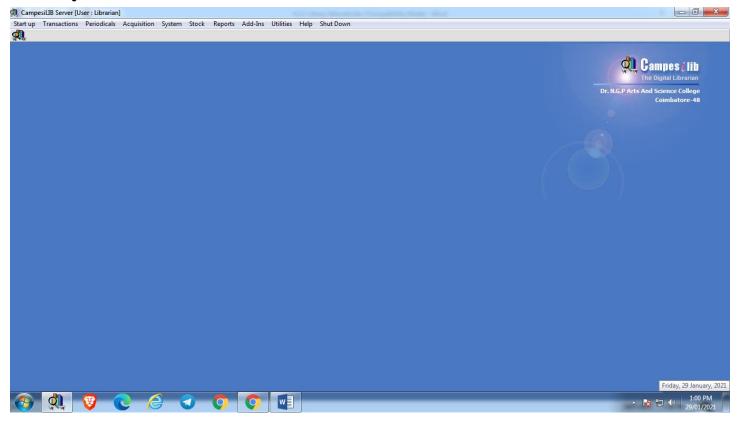
(An Autonomous Institution, Affiliated to Bharathiar University, Coimbatore)
Approved by Government of Tamil Nadu & Accredited by NAAC with 'A' Grade (2nd Cycle)
Dr. N.G.P.-Kalapatti Road, Coimbatore-641 048, Tamil Nadu, India.

Website: www.drngpasc.ac.in | Email: info@drngpasc.ac.in. | Phone: +91-422-2369100

QM 4.4.01

Library Manuals

Library Software - Main Screen





(An Autonomous Institution, Affiliated to Bharathiar University, Coimbatore)

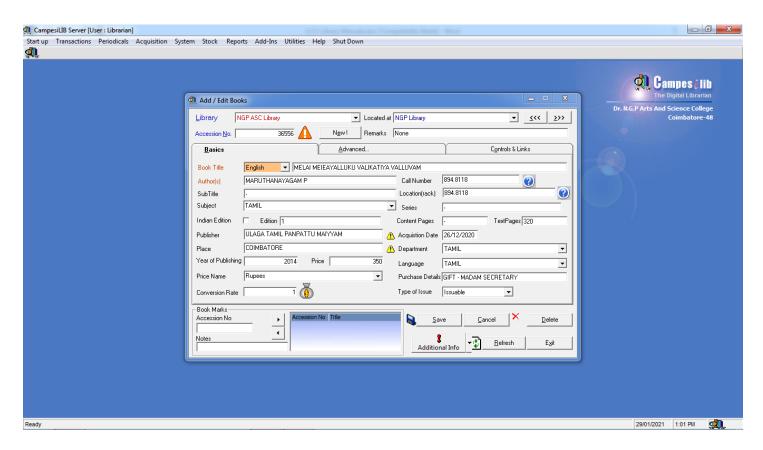
Approved by Government of Tamil Nadu & Accredited by NAAC with 'A' Grade (2nd Cycle)

Dr. N.G.P.-Kalapatti Road, Coimbatore-641 048, Tamil Nadu, India.

Website: www.drngpasc.ac.in | Email: info@drngpasc.ac.in. | Phone: +91-422-2369100

QM 4.4.02

Book Details Entry Screen





(An Autonomous Institution, Affiliated to Bharathiar University, Coimbatore)

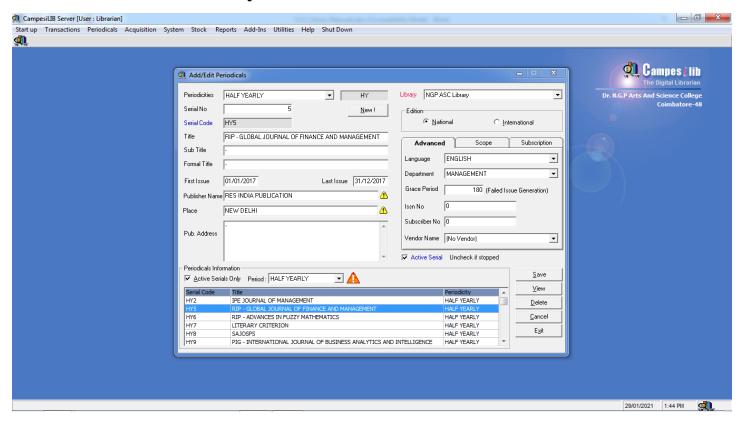
Approved by Government of Tamil Nadu & Accredited by NAAC with 'A' Grade (2nd Cycle)

Dr. N.G.P.-Kalapatti Road, Coimbatore-641 048, Tamil Nadu, India.

Website: www.drngpasc.ac.in | Email: info@drngpasc.ac.in. | Phone: +91-422-2369100

QM 4.4.03

Periodicals - Master Entry Screen



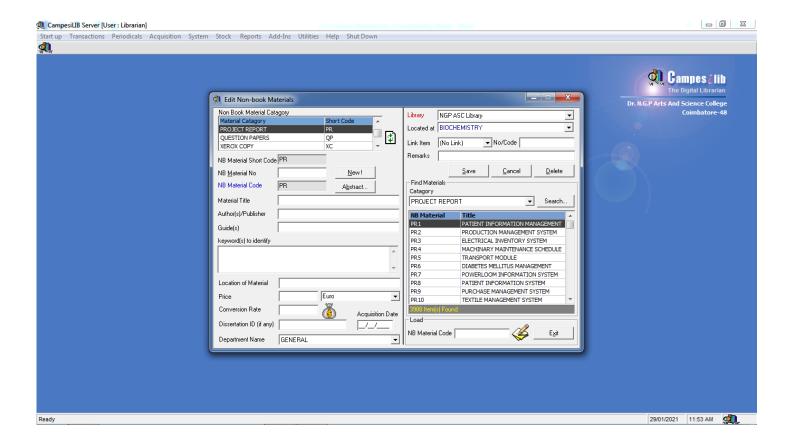


(An Autonomous Institution, Affiliated to Bharathiar University, Coimbatore)
Approved by Government of Tamil Nadu & Accredited by NAAC with 'A' Grade (2nd Cycle)
Dr. N.G.P.-Kalapatti Road, Coimbatore-641 048, Tamil Nadu, India.

Website: www.drngpasc.ac.in | Email: info@drngpasc.ac.in. | Phone: +91-422-2369100

QM 4.4.04

Non Book Materials - Master Screen



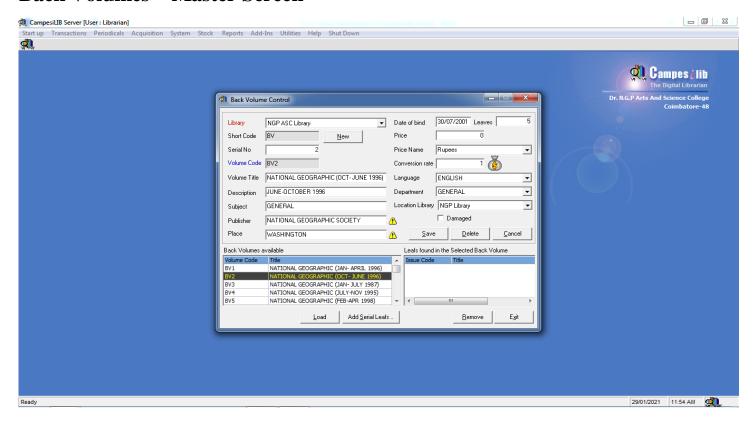


(An Autonomous Institution, Affiliated to Bharathiar University, Coimbatore)
Approved by Government of Tamil Nadu & Accredited by NAAC with 'A' Grade (2nd Cycle)
Dr. N.G.P.-Kalapatti Road, Coimbatore-641 048, Tamil Nadu, India.

Website: www.drngpasc.ac.in | Email: info@drngpasc.ac.in. | Phone: +91-422-2369100

QM 4.4.05

Back Volumes - Master Screen





(An Autonomous Institution, Affiliated to Bharathiar University, Coimbatore)

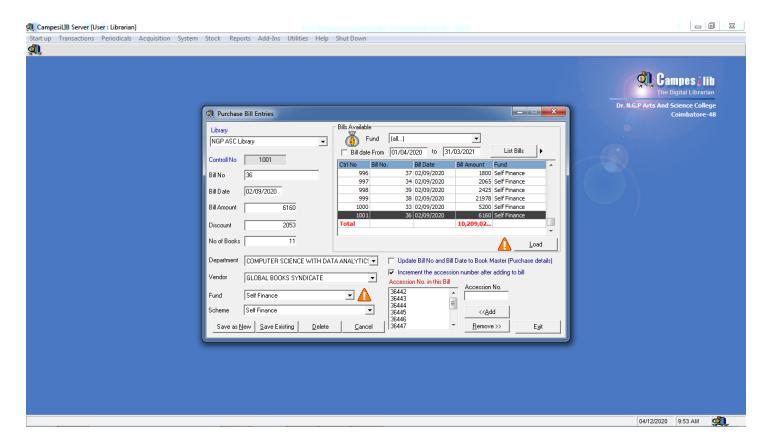
Approved by Government of Tamil Nadu & Accredited by NAAC with 'A' Grade (2nd Cycle)

Dr. N.G.P.-Kalapatti Road, Coimbatore-641 048, Tamil Nadu, India.

Website: www.drngpasc.ac.in | Email: info@drngpasc.ac.in. | Phone: +91-422-2369100

QM 4.4.06

Book Purchase – Bill Entry Screen





(An Autonomous Institution, Affiliated to Bharathiar University, Coimbatore)

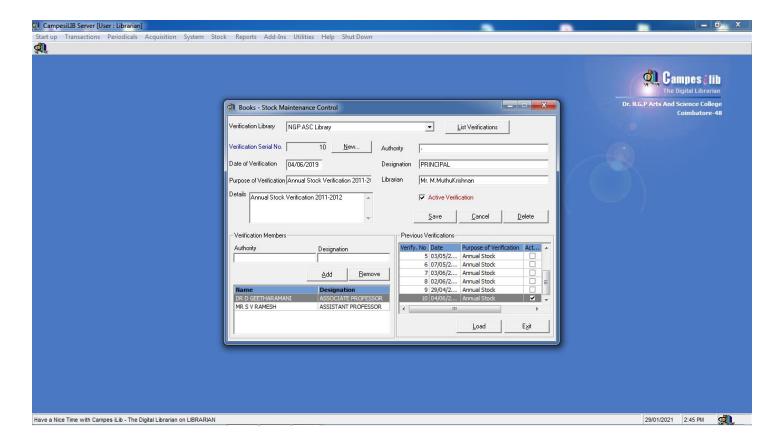
Approved by Government of Tamil Nadu & Accredited by NAAC with 'A' Grade (2nd Cycle)

Dr. N.G.P.-Kalapatti Road, Coimbatore-641 048, Tamil Nadu, India.

Website: www.drngpasc.ac.in | Email: info@drngpasc.ac.in. | Phone: +91-422-2369100

QM 4.4.07

Book - Stock Verification Screen





(An Autonomous Institution, Affiliated to Bharathiar University, Coimbatore)
Approved by Government of Tamil Nadu & Accredited by NAAC with 'A' Grade (2nd Cycle)
Dr. N.G.P.-Kalapatti Road, Coimbatore-641 048, Tamil Nadu, India.

Website: www.drngpasc.ac.in | Email: info@drngpasc.ac.in. | Phone: +91-422-2369100

QM 4.4.08

Members - Master Entry Screen



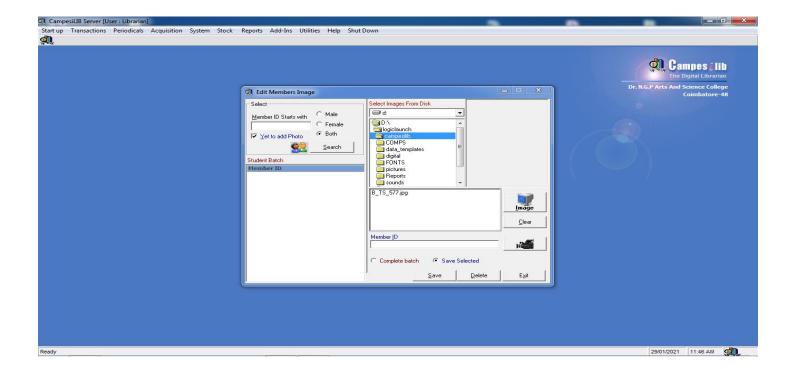


(An Autonomous Institution, Affiliated to Bharathiar University, Coimbatore)
Approved by Government of Tamil Nadu & Accredited by NAAC with 'A' Grade (2nd Cycle)
Dr. N.G.P.-Kalapatti Road, Coimbatore-641 048, Tamil Nadu, India.

Website: www.drngpasc.ac.in | Email: info@drngpasc.ac.in. | Phone: +91-422-2369100

QM 4.4.09

Members - Photo upload Screen





(An Autonomous Institution, Affiliated to Bharathiar University, Coimbatore)

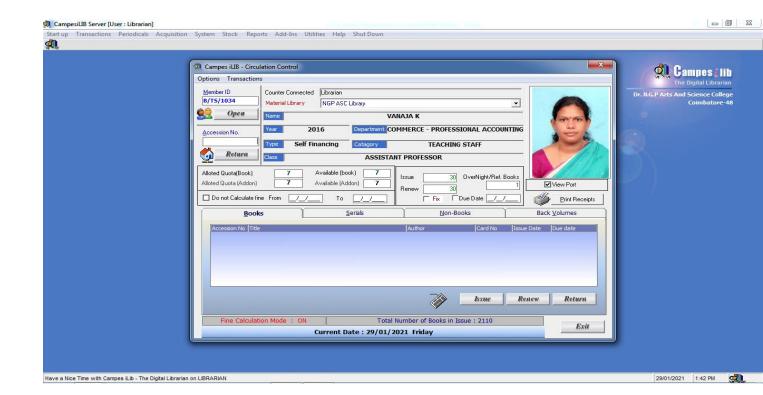
Approved by Government of Tamil Nadu & Accredited by NAAC with 'A' Grade (2nd Cycle)

Dr. N.G.P.-Kalapatti Road, Coimbatore-641 048, Tamil Nadu, India.

Website: www.drngpasc.ac.in | Email: info@drngpasc.ac.in. | Phone: +91-422-2369100

QM 4.4.10

Members – Circulation Control Screen





(An Autonomous Institution, Affiliated to Bharathiar University, Coimbatore)

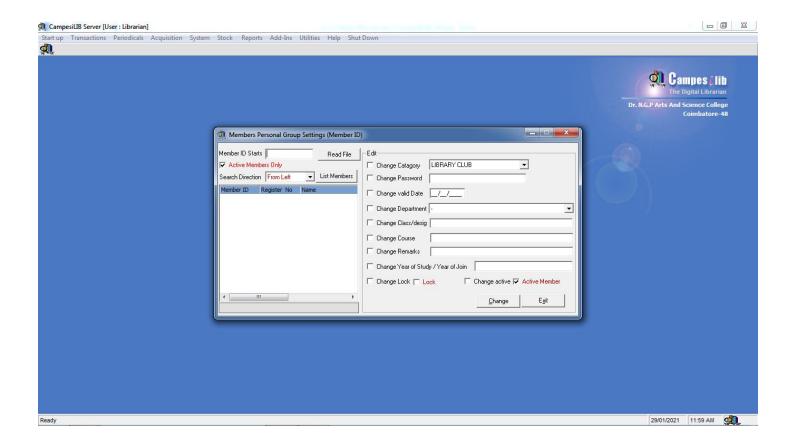
Approved by Government of Tamil Nadu & Accredited by NAAC with 'A' Grade (2nd Cycle)

Dr. N.G.P.-Kalapatti Road, Coimbatore-641 048, Tamil Nadu, India.

Website: www.drngpasc.ac.in | Email: info@drngpasc.ac.in. | Phone: +91-422-2369100

QM 4.4.11

Members Group Setting Screen





(An Autonomous Institution, Affiliated to Bharathiar University, Coimbatore)

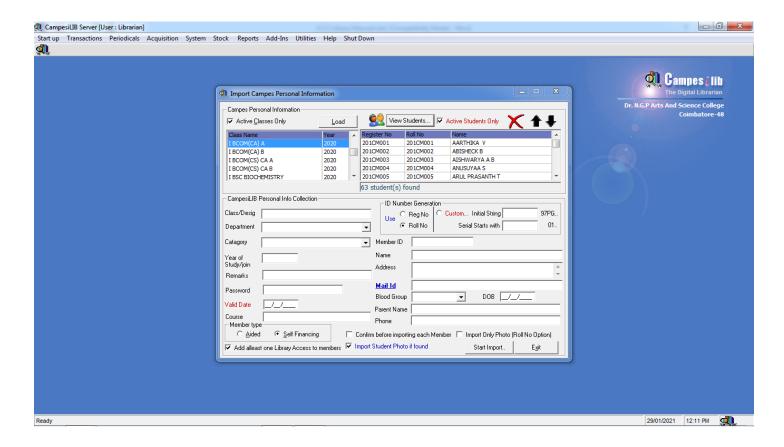
Approved by Government of Tamil Nadu & Accredited by NAAC with 'A' Grade (2nd Cycle)

Dr. N.G.P.-Kalapatti Road, Coimbatore-641 048, Tamil Nadu, India.

Website: www.drngpasc.ac.in | Email: info@drngpasc.ac.in. | Phone: +91-422-2369100

QM 4.4.12

Members Data Upload Screen





(An Autonomous Institution, Affiliated to Bharathiar University, Coimbatore)

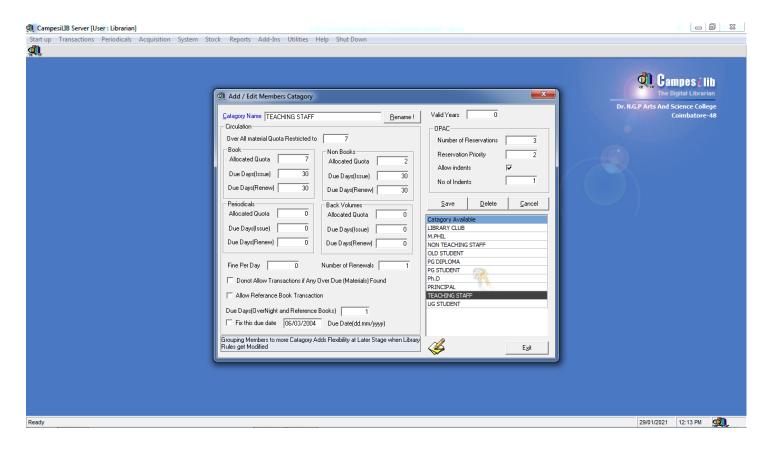
Approved by Government of Tamil Nadu & Accredited by NAAC with 'A' Grade (2nd Cycle)

Dr. N.G.P.-Kalapatti Road, Coimbatore-641 048, Tamil Nadu, India.

Website: www.drngpasc.ac.in | Email: info@drngpasc.ac.in. | Phone: +91-422-2369100

QM 4.4.13

Members Category Control Screen





(An Autonomous Institution, Affiliated to Bharathiar University, Coimbatore)

Approved by Government of Tamil Nadu & Accredited by NAAC with 'A' Grade (2nd Cycle)

Dr. N.G.P.-Kalapatti Road, Coimbatore-641 048, Tamil Nadu, India.

Website: www.drngpasc.ac.in | Email: info@drngpasc.ac.in. | Phone: +91-422-2369100

QM 4.4.14

Members overdue



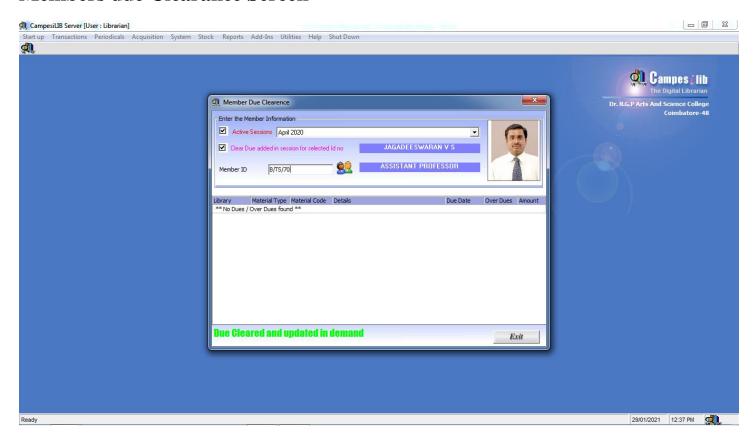


(An Autonomous Institution, Affiliated to Bharathiar University, Coimbatore)
Approved by Government of Tamil Nadu & Accredited by NAAC with 'A' Grade (2nd Cycle)
Dr. N.G.P.-Kalapatti Road, Coimbatore-641 048, Tamil Nadu, India.

Website: www.drngpasc.ac.in | Email: info@drngpasc.ac.in. | Phone: +91-422-2369100

QM 4.4.15

Members due Clearance Screen





(An Autonomous Institution, Affiliated to Bharathiar University, Coimbatore)

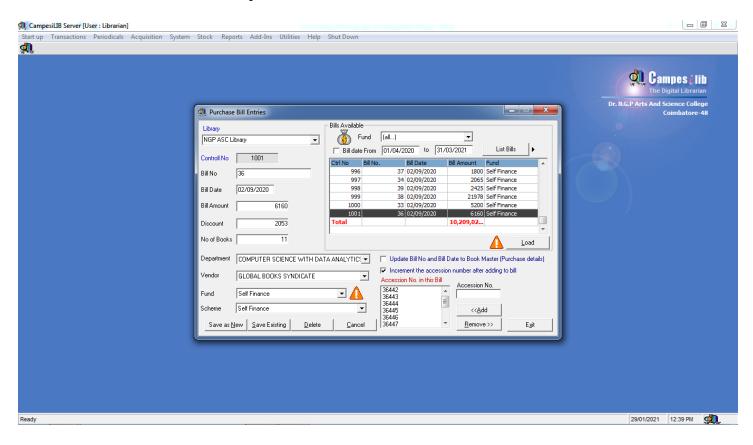
Approved by Government of Tamil Nadu & Accredited by NAAC with 'A' Grade (2nd Cycle)

Dr. N.G.P.-Kalapatti Road, Coimbatore-641 048, Tamil Nadu, India.

Website: www.drngpasc.ac.in | Email: info@drngpasc.ac.in. | Phone: +91-422-2369100

QM 4.4.16

Book Purchase Bills Entry Screen





(An Autonomous Institution, Affiliated to Bharathiar University, Coimbatore)

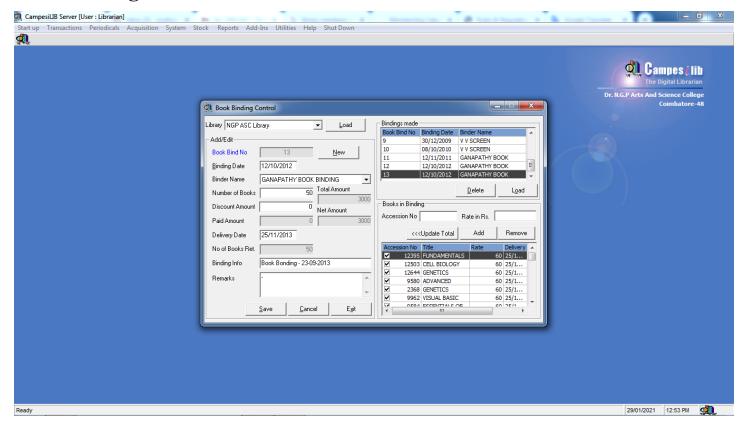
Approved by Government of Tamil Nadu & Accredited by NAAC with 'A' Grade (2nd Cycle)

Dr. N.G.P.-Kalapatti Road, Coimbatore-641 048, Tamil Nadu, India.

Website: www.drngpasc.ac.in | Email: info@drngpasc.ac.in. | Phone: +91-422-2369100

QM 4.4.17

Book Binding Control Screen





(An Autonomous Institution, Affiliated to Bharathiar University, Coimbatore)

Approved by Government of Tamil Nadu & Accredited by NAAC with 'A' Grade (2nd Cycle)

Dr. N.G.P.-Kalapatti Road, Coimbatore-641 048, Tamil Nadu, India.

Website: www.drngpasc.ac.in | Email: info@drngpasc.ac.in. | Phone: +91-422-2369100

QM 4.4.18

E-Gate Register



Dr. N.G.P Arts and Science College

Coimbatore 641 035

LIBRARY

Welcomes you

LIBRARIAN: Dr.M.MuthuKrishnan MLIS., MPhil., Ph.D

Total No. of Visitor Today 632 Scan Your Identity Card

13/12/2019 1:25:01 PM





All members are instructed to swipe their ID card while enteri



(An Autonomous Institution, Affiliated to Bharathiar University, Coimbatore)

Approved by Government of Tamil Nadu & Accredited by NAAC with 'A' Grade (2nd Cycle)

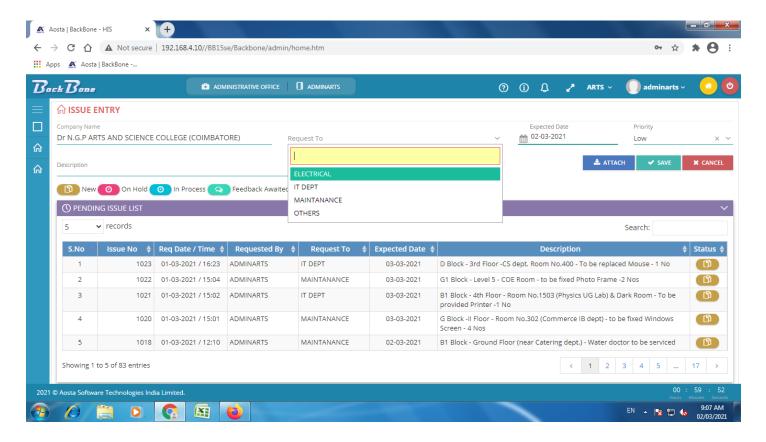
Dr. N.G.P.-Kalapatti Road, Coimbatore-641 048, Tamil Nadu, India.

Website: www.drngpasc.ac.in | Email: info@drngpasc.ac.in. | Phone: +91-422-2369100

QM 4.4.02

General Maintenance Policy Manuals

4.4.19 Issue Entry





(An Autonomous Institution, Affiliated to Bharathiar University, Coimbatore)

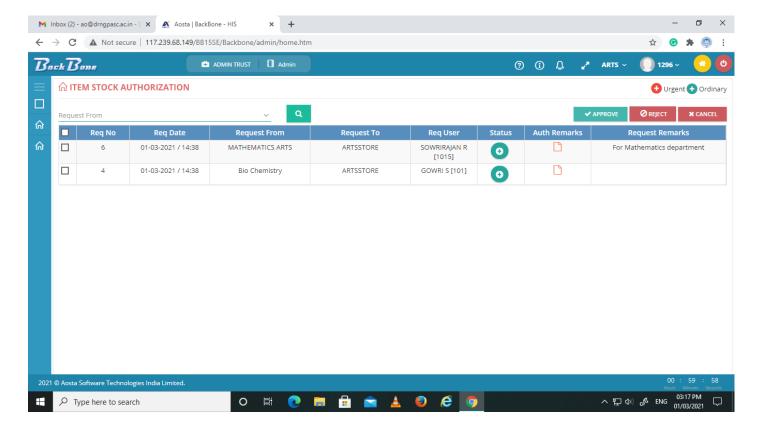
Approved by Government of Tamil Nadu & Accredited by NAAC with 'A' Grade (2nd Cycle)

Dr. N.G.P.-Kalapatti Road, Coimbatore-641 048, Tamil Nadu, India.

Website: www.drngpasc.ac.in | Email: info@drngpasc.ac.in. | Phone: +91-422-2369100

QM 4.4.20

Item Authorization





(An Autonomous Institution, Affiliated to Bharathiar University, Coimbatore)
Approved by Government of Tamil Nadu & Accredited by NAAC with 'A' Grade (2nd Cycle)
Dr. N.G.P.-Kalapatti Road, Coimbatore-641 048, Tamil Nadu, India.

Website: www.drngpasc.ac.in | Email: info@drngpasc.ac.in. | Phone: +91-422-2369100

QM 4.4.21

Issue Status Report

Dr N.G.P ARTS AND SCIENCE COLLEGE

No.940/1A&B,Kovai Estate, Kalapatti Road COIMBATORE - 641048 P: 0422 2369253; F: 0422 2369106 hr@kmch.ac.in; www.drngpit.com

TOTAL RECORD(S): 3

ISSUE REQUEST STATUS REPORT

FROM DATE = '31-01-2021' and TO DATE = '01-03-2021' and USER = '2732' and STATUS = 'Completed'

S.NO	ISSUE NO	REQ DEPT	REQ TO	DESCRIPTION	REQUEST DATE (A)	COMPLETED DATE (B)	CLOSED DATE	RE-OPENED DATE	PRIORITY
1	COMPLETED								
1	800	ADMINISTRATION ARTS	ELECTRICAL	AC to be repaired in INSTRUMENTATION ROOM B1 block.(Room no:1213,Level-2).	16-02-2021 / 09:42	27-02-2021 / 17:50			High
2	837	ADMINISTRATION ARTS	IT DEPT	Hardware and Networking lab Requirement, COMPUER SYSTEMS-40 Nos. Old computer systems to be transferred from Engineering college.	17-02-2021 / 15:07	01-03-2021 / 08:47			High
3	864	ADMINISTRATION ARTS	ELECTRICAL	B1 Block - Room No. 1213, 1216- AC to be serviced - 4 nos and power line to be fixed	18-02-2021 / 14:38	25-02-2021 / 13:07			Low
Total	2501								